

MONTHLY PRESSING REPORT Feb-2020

Dear All Cotton Friends,

Gujcot has collected pressing figures from all ginners and compiled data to serve whole trade. In this mission we get valuable support from many of our trade personalities. We Gujcot team is very thankful to all helping hands, who worked directly or indirectly, with their valuable support, we are able to put real time pressing figures. We thank all Gujarat Ginners for their cooperating with Gujcot team to share their pressing figures. We hope the whole Textile value Chain will be benefitted by these data and will help us in future to achieve our goal to serve our cotton trade.

Report Sponsors:

Click on Sponsor's Logo to visit Sponsor's Website









MONTHLY PRESSING REPORT Feb-2020

Summary

- During the month of February Gujarat has pressed 12,65,321 Running Bales of Shankar 6 and 650 Running Bales of V-797. So, the statistical bales of 170 Kg. was 12,05,776 Bales of Shankar 6 and 619 Bales of V-797.
- Cumulative Pressing in running bales till 29th February is 66,42,256 Bales (Shankar-6 66,41,606 Bales, V-797 650), which is equivalent to total 63,29,679 Bales of 170 Kgs. (Shankar 63,29,060 Bales, V-797 619).
- Average per day Pressing was 43,654 Running Bales and 41,600 Bales 170 Kg. for 29 days.
- During the month of February Total active ginning factories were 585 (Saurashtra 359, North Gujarat 180, Main Line 33 and Kutch 13).
- CCI has procured around 3.50 Lakh bales till 29th February in Gujarat.
- Same as last month ginning factories are running very slow because of nonsupportive cotton and cotton seed market and also disparity.

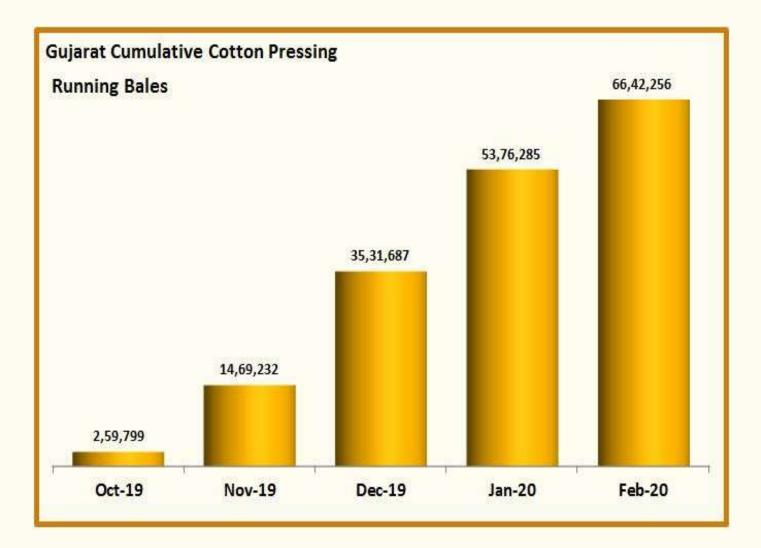


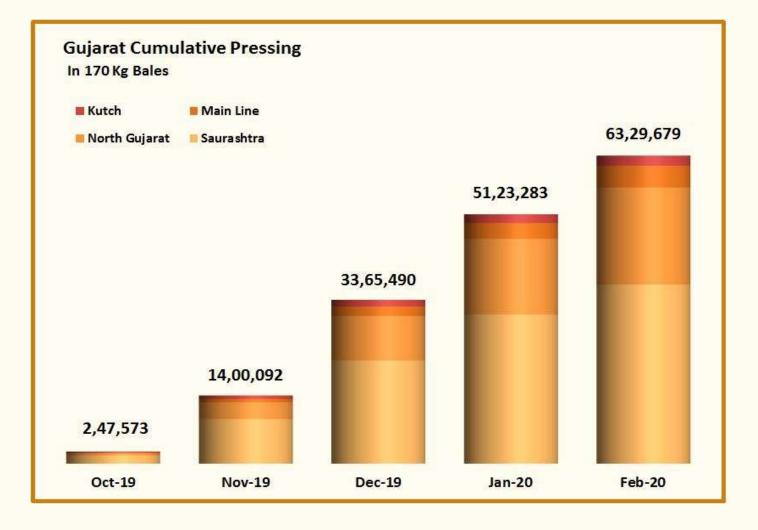
	Gu	ujcot Tra	ade Asso	ciation		
	Guj	arat Pressin	g Summary 2	9-Feb-2020		
2019-20 CUMULATIVE PRESSING (IN 170 Kgs)						
	Feb-19	Jan-20	Feb-20	M/M Change (In Bales)	Y/Y Change (In Bales)	Y/Y Change (In %)
Shankar 6						
Saurashtra	34,23,227	30,62,743	36,80,149	6,17,406	2,56,922	7.519
North Gujarat	19,27,904	15,59,579	19,93,077	4,33,499	65,174	3.389
Main Line	4,41,212	3,21,522	4,48,702	1,27,180	7,490	1.709
Kutch	2,38,944	1,79,439	2,07,131	27,692	-31,813	-13.31
Total	60,31,287	51,23,283	63,29,060	12,05,776	2,97,773	4.949
			·			
V-797	1,11,828		619	619	-1,11,208	-99.45%
Total	61,43,114	51,23,283	63,29,679	12,06,396	1,86,565	3.04

Pressing in Running Bales							
						ry 2020 (Monthly)	
Zone	Shankar-6 V 797 Total Shankar-6 V 797					Total	
Saurashtra	38,61,885		38,61,885	6,47,895		6,47,895	
North Gujarat	20,91,501	650	20,92,151	4,54,906	650	4,55,556	
Main Line	4,70,860		4,70,860	1,33,460		1,33,460	
Kutch	2,17,360		2,17,360	29,060		29,060	
Total	66,41,606	650	66,42,256	12,65,321	650	12,65,971	



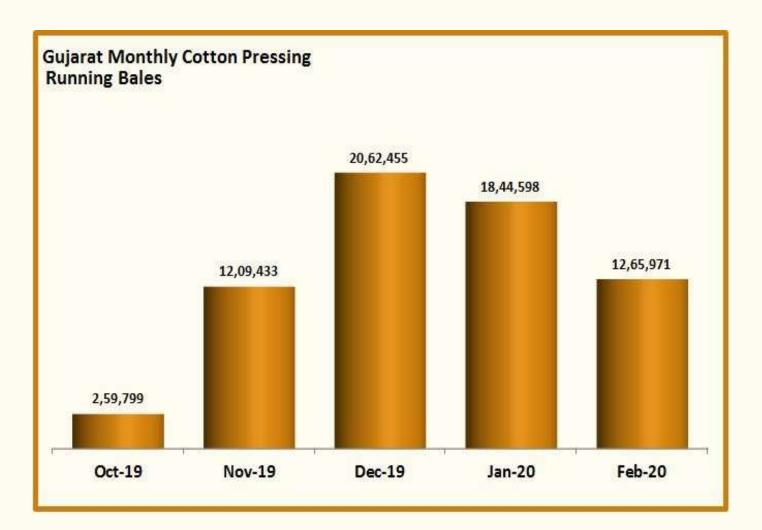
MONTHLY PRESSING REPORT Feb-2020

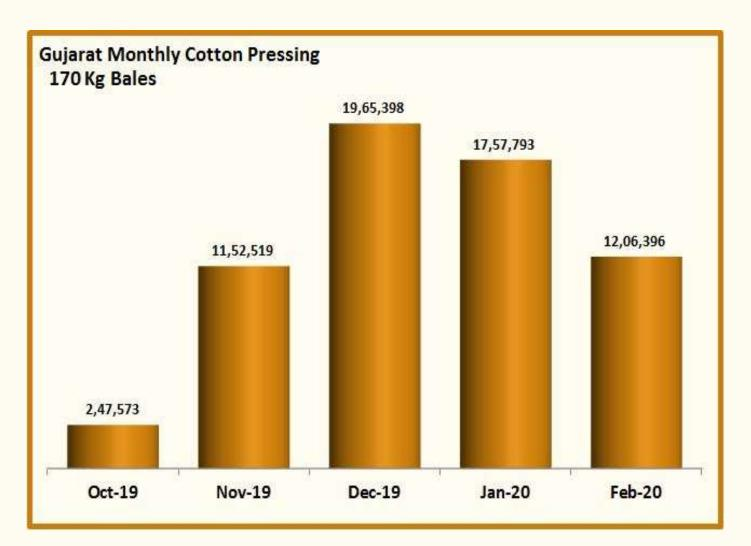




www.gujcot.com



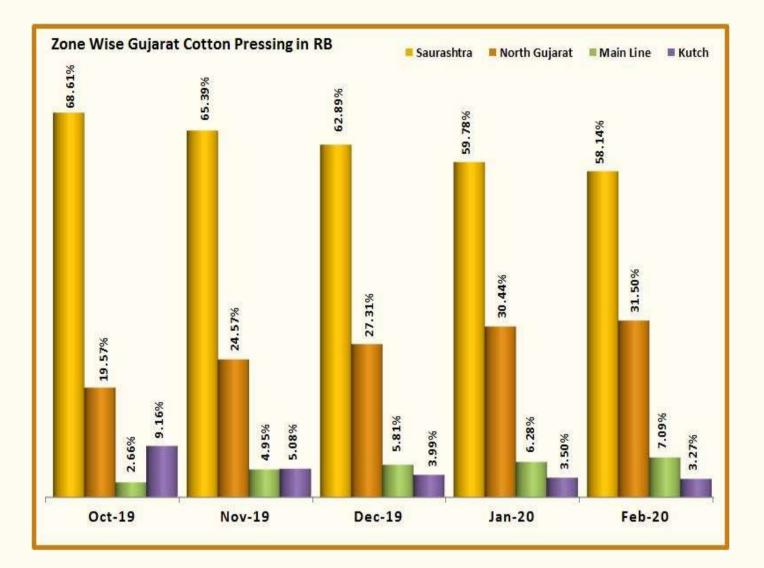


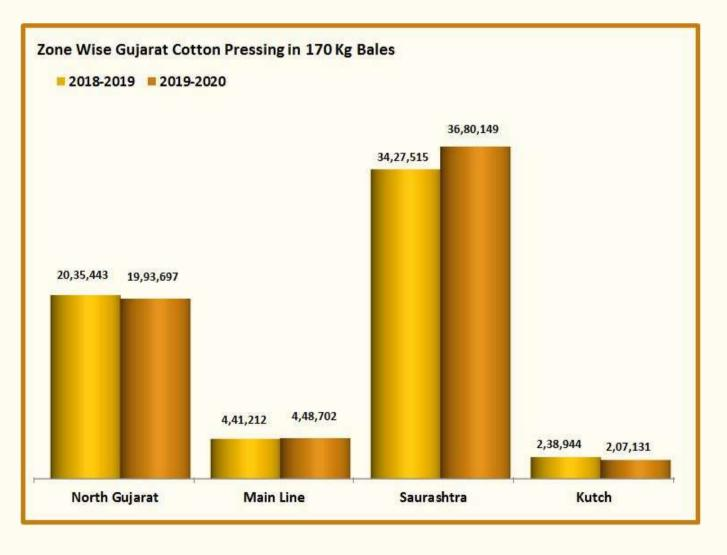




MONTHLY PRESSING REPORT

Feb-2020









MONTHLY PRESSING REPORT Fe

Feb-2020

		Sauras	htra			
Station	Feb-19	Jan-20	Feb-20	MoM Change	YoY Change	Fact. In Operation
Amreli	1,68,450	1,68,720	2,07,031	38,311	38,581	23
Babra	1,59,500	2,03,200	2,36,800	33,600	77,300	20
Botad	3,30,100	3,34,700	3,85,600	50,900	55,500	33
Chotila	75,495	71,246	84,951	13,705	9,456	5
Chuda	17,000	14,500	20,500	6,000	3,500	3
Damnagar	6,300	7,400	8,400	1,000	2,100	1
Dhasa	2,90,850	3,55,700	4,28,500	72,800	1,37,650	36
Dhoraji-Upleta	53,500	30,900	36,700	5,800	-16,800	4
Dhrangadhra-Halvad	2,05,800	1,49,200	1,84,100	34,900	-21,700	12
Gariyadhar	39,500	22,500	26,500	4,000	-13,000	4
Gondal	1,76,100	1,28,500	1,49,900	21,400	-26,200	12
Jamkandorna	13,200	13,000	17,900	4,900	4,700	3
Jamnagar-Falla	2,39,700	2,17,014	2,78,280	61,266	38,580	28
Jasdan	1,49,700	85,900	1,03,300	17,400	-46,400	12
Jetpur	33,800	25,000	32,000	7,000	-1,800	2
Kuvadava	29,800	18,900	22,900	4,000	-6,900	2
Lakhtar	23,100	13,600	19,600	6,000	-3,500	3
Limbdi	46,300	29,400	36,900	7,500	-9,400	3
Mahuva	96,800	98,000	1,09,800	11,800	13,000	10
Manavadar	1,96,300	1,40,860	1,72,180	31,320	-24,120	33
Morbi	1,03,100	94,600	1,16,543	21,943	13,443	12
Palitana	14,700	15,000	17,100	2,100	2,400	3
Porbandar	6,400	5,500	7,300	1,800	900	2
Rajula	33,200	30,100	35,200	5,100	2,000	3
Savarkundala	13,500	17,800	20,000	2,200	6,500	3
Shapar	1,25,700	90,100	1,07,800	17,700	-17,900	7
Surendranagar	1,66,200	1,05,500	1,34,200	28,700	-32,000	6
Talaja	1,16,800	1,44,050	1,59,600	15,550	42,800	15
Tankara-Neknam	2,66,250	2,53,000	3,11,500	58,500	45,250	31
Targhadi	1,25,400	81,800	1,02,400	20,600	-23,000	9
Tramba-Sardhar	32,000	22,000	25,000	3,000	-7,000	1
Una	47,300	52,400	59,700	7,300	12,400	7
Wankaner	1,94,930	1,73,900	2,03,700	29,800	8,770	11
TOTAL	35,96,775	32,13,990	38,61,885	6,47,895	2,65,110	359





North Gujarat						
Station	Feb-19	Jan-20 Feb-20		MoM Change	YoY Change	Fact. In Operation
Visnagar	1,27,600	1,05,100	1,27,900	22,800	300	9
Vijapur-Mansa	3,18,100	2,51,900	3,27,894	75,994	9,794	33
Harij	1,59,345	1,40,020	1,69,630	29,610	10,285	16
Radhanpur	46,114	34,800	37,000	2,200	-9,114	2
Idar-Sabarkantha	15,380	9,326	15,326	6,000	-54	2
Idar-Raiya						
Himmatnagar	51,741	27,300	37,700	10,400	-14,041	4
Vadali-Sadatpura	12,041	3,500	5,600	2,100	-6,441	2
Khedbrahma						
Kapadwanj	35,000	31,000	40,000	9,000	5,000	1
Viramgam	72,700	32,224	38,674	6,450	-34,026	8
Kadi	11,97,456	9,22,800	11,86,810	2,64,010	-10,646	82
Mandal-Bahucharaji	34,200	9,200	10,500	1,300	-23,700	1
Bavla	5,400	8,300	18,100	9,800	12,700	2
Dholka	20,933	24,650	29,252	4,602	8,319	7
Dhandhuka	34,049	28,575	36,065	7,490	2,016	9
Talod	5,900	7,900	11,700	3,800	5,800	2
TOTAL	21,35,959	16,36,595	20,92,151	4,55,556	-43,808	180





			Main Lin	e		
Station	Feb-19	Jan-20	Feb-20	MoM Change	YoY Change	Fact. In Operation
Karjan	92,200	49,150	65,860	16,710	-26,340	4
Dabhoi	6,500	3,650	7,800	4,150	1,300	1
Golagamdi	9,000	3,000	6,500	3,500	-2,500	1
Handod	40,900	32,300	51,200	18,900	10,300	3
Bodeli	94,100	73,700	98,500	24,800	4,400	8
Kosindra	24,000	16,600	28,000	11,400	4,000	2
Pavijetpur	18,000	15,700	21,100	5,400	3,100	1
Kaledia	96,000	81,300	1,09,200	27,900	13,200	5
Palej	18,200	9,500	13,000	3,500	-5,200	1
Bharuch	5,000	3,000	3,000		-2,000	
Mandala	25,100	8,000	12,200	4,200	-12,900	1
Nizar	15,000	19,000	20,000	1,000	5,000	1
Hansot	4,000	2,500	3,500	1,000	-500	1
Badalpur	8,000	10,400	16,000	5,600	8,000	1
Sinor	6,000	2,200	4,000	1,800	-2,000	1
Olpad	1,000	400	700	300	-300	1
Valiya		7,000	10,300	3,300	10,300	1
TOTAL	4,63,000	3,37,400	4,70,860	1,33,460	7,860	33

			Kutch			
Station	Feb-19	Jan-20	Feb-20	MoM Change	YoY Change	Fact. In Operation
Abdasa	8,500	9,200	11,000	1,800	2,500	1
Anjar	1,61,189	1,20,600	1,39,400	18,800	-21,789	6
Bhuj	38,155	22,700	25,360	2,660	-12,795	3
Mandvi	31,500	27,300	32,600	5,300	1,100	2
Nakhatrana						
Rapar	11,400	8,500	9,000	500	-2,400	1
TOTAL	2,50,744	1,88,300	2,17,360	29,060	-33,384	13



MONTHLY PRESSING REPORT Feb-2020

Again Team Gujcot thanks our direct and indirect helpers.

For Data Collection	For Data Verification
We are thankful to	We are thankful to
Shri Manishbhai - Anjar	Shri Jatinbhai - Vijapur
Shri Mukeshbhai Purohit	Shri Sujalbhai
Nileshbhai - Manager SGA	Shri Pravinbhai
Premjibhai - Manavadar	Shri Jagdishbhai Soni
Kalpeshbhai - Manager	Shri Chetanbhai Shree Gita Group - Morbi
Gujcot Trade Association	Shri Kishorbhai - Talaja
	Shri Jayntibhai -Botad

Once again thanks to whole Gujarat Cotton value chain for their co-operation.

For, Gujcot Trade Association
Akash Shah
[President]

For, Gujcot Trade Association Ajay Shah [Secretary]

Report Sponsors:

Click on Sponsor's Logo to visit Sponsor's Website





